Factsheet - March 2024



Investment Team





Quynh Le Portfolio Manager

Mai Vu Deputy Portfolio Manager

Investment Objective

VEF provides investors with broad exposure to Vietnam's public equity markets and seeks medium to long-term capital appreciation through investing in companies in key sectors contributing to Vietnam's economic growth. The Investment Manager will invest in securities which are, in its opinion, undervalued or fairly valued but have good growth potential. VEF integrates ESG and sustainable practices into its investment approach and is classified as Article 8 under the EU Sustainable Finance Disclosure Regulation (SFDR).

Vietnam Highlights

2022	2023E*
8.0	5.1
408.8	430.0
3.2	3.3
10.6	-4.4
8.4	-9.2
12.4	28.0
85.0	89.0
22.4	23.2
23,550	24,500
	8.0 408.8 3.2 10.6 8.4 12.4 85.0 22.4

Performance

All in US\$ - %	1 Month	3 Month	1 Year	2 Years	3 Years	5 Years	Since 30 Sep 2013
VEF - A	3.94	14.62	28.44	-18.02	14.69	44.01	224.83
VN Index TR	2.49	12.02	16.66	-17.65	5.42	33.71	186.38
All in EUR - %	1 Month	3 Month	1 Year	2 Years	3 Years	5 Years	Since 05 Jul 2018
VEF - B	4.12	17.78	30.16	-14.58	26.15	52.57	72.83

Top Ten Holdings

Portfolio Company	Sector	NAV (%)	MC (\$m)	Characteristics
FPT Corporation	Software	8.68	5,997	Top IT services company and emerging name in the semiconductor industry
MB Bank	Banks	8.63	5,437	Largest private commercial bank by assets with the highest number of e-bank users
Phu Nhuan Jewelry	Retail	6.24	1,318	Vietnam's top jewellery retailer with fully-integrated production generating high margins
Vietcombank	Banks	6.11	21,571	Top state-owned commercial bank with strong fundamentals and risk management
Sacombank	Banks	5.95	2,433	Private commercial bank with enticing turnaround story
FPT Retail	Retail	4.61	862	Retailer with the fastest-growing pharmacy chain and 20% market share in phone sales
Techcombank	Banks	4.45	6,819	Leading bank for the affluent, best in class in optimizing COF through digital innovations
Hoa Phat Group	Materials	3.90	7,164	Vietnam's leading and largest fully-integrated steel producer
BIDV Bank	Banks	3.57	12,092	Biggest listed bank in terms of assets
Vietinbank	Banks	3.43	7,742	State-owned commercial bank

www.dragoncapital.com

T +84 28 3823 9355

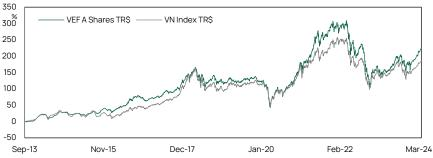
info@dragoncapital.com



Key Information - Vietnam Equity (UCITS) Fund

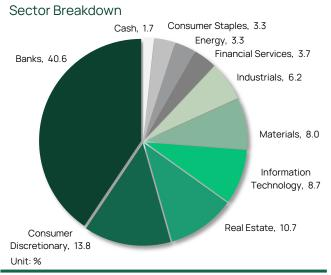
/		•	
	A SHARES	B SHARES	C SHARES
Unit Price	USD32.48	EUR1,692.58	TBA
Fund Total Net Assets		USD315.68mn	
ISIN	IE00BD5HPH84	IE00BV8WVB25	IE000LEKRJK0
Reuters	LP68206089	LP68311935	LP68794636
Bloomberg Symbol	VIETNAM ID	VIETEUR ID	VIETGPB ID
Valor No	22319753	42634389	68794636
WKN	A2DHER	A2JRMR	TBA
Fund Currency	US Dollar (USD)	Euro (EUR)	British Pound (GBP)
Subscription Fee	0% to 5.00%	0% to 5.00%	0% to 5.00%
Management Fee	2.00% with TER capped at 2.50%	1.50%	1.50%
Minimum Initial Subscription	USD10	EUR1,000,000	GBP1,000,000
Minimum Investment	N.A	EUR1,000,000	GBP1,000,000

Fund Performance



Factsheet - March 2024





Risk Measure*

Data/Ratio	VEF ²	VNIndex
Sharpe Ratio	0.47	0.43
Treynor Ratio	12.44	10.54
Jensen's Alpha	1.81	-
Information Ratio	0.17	-
Beta	0.95	-

Fund Statistics*

Data/Ratio	VEF ²	VNIndex
Annualised Return (%)	11.87	10.54
Minimum (%)	-29.35	-26.00
Maximum (%)	21.78	17.05
Standard Dev(%)	21.70	21.15
Tracking Error (%)	8.02	-

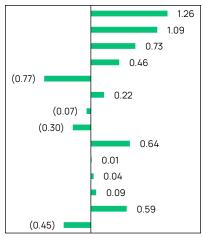
* All calculations based on 126 historic monthly time weighted returns of the portfolio. Data annualised. 2. All data are of A Shares.

VN-Index Valuation

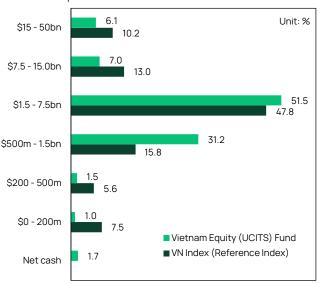


Attribution – 3 month rolling





Market Capitalisation Distribution





DRAGON CAPITAL 🚜

Factsheet – March 2024



Dealing

The Fund has appointed SEI Investments as its transfer agent, depository and fund administrator. A range of third party fund platforms also include VEF in their product offerings, including:

- Clearstream (www.clearstream.com)
- Fundsettle (www.euroclear.com)
- Banco Inversis (www.inversis.com)
- IFSAM (www.ifsam.lu)
- Pareto Securities (www.paretosec.com)
- Attrax (www.attrax.lu)
- MFEX (www.mfex.com)
- Allfunds (www.allfunds.com).

Fund Information

Legal Form: Irish Plc., Umbrella Fund

Type: Open-ended, UCITS V

Management Company: Waystone Management Company (IE) Limited

Investment Manager: Dragon Capital Management (HK) Limited

Registered for Distribution: Belgium, Finland, France, Germany, Greece, Italy, Luxembourg, Norway, Singapore, Spain, Sweden, Switzerland, UK

Valuation of the Fund: Daily

Depositary/ Administrator: SEI Investments **Auditor**: KPMG Ireland

Use of Profits: Dividend reinvested Subscription Deadline:

2.00 p.m. (Dublin time) on the relevant Subscription Date

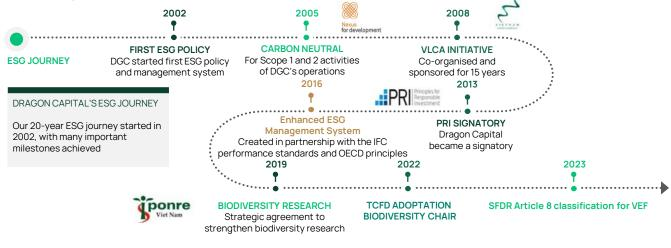
Redemption Deadline: 2.00 p.m. (Dublin time) immediately prior to the relevant Redemption Date

Legal Entity Identifier (LEI): 213800POVUDXEUZ8SC97

Monthly Return Of VEF – A (% In USD)

	Jan	Feb	Mar	Apr	Мау	Jun	Jul	Aug	Sep	Oct	Nov	Dec	YTD
2013										-0.32	1.67	0.73	2.08
2014	11.68	4.52	0.54	-1.31	-5.24	1.53	5.01	8.14	-1.71	0.85	-3.99	-1.76	18.31
2015	2.52	0.65	-4.13	1.42	1.34	0.73	5.83	-4.85	3.09	7.64	-0.73	-0.32	13.25
2016	-3.86	3.21	4.66	2.28	2.33	7.44	4.86	5.31	1.52	-3.16	-3.94	-2.00	19.36
2017	4.53	-0.83	4.32	-0.59	4.40	6.18	-2.28	-0.08	4.27	1.16	11.17	3.60	41.35
2018	5.85	2.20	4.30	-8.40	-4.29	-2.26	-1.33	4.24	5.43	-9.03	0.38	0.87	-3.43
2019	-2.11	4.98	-1.51	-0.99	-1.23	1.86	2.63	-0.40	2.06	-0.49	-4.14	-0.43	-0.09
2020	-4.55	-4.85	-29.35	21.78	11.37	-3.90	-3.12	12.3	3.79	1.88	11.07	8.62	16.08
2021	-1.30	10.05	0.87	8.76	12.10	6.78	-4.75	1.64	1.98	6.99	2.28	0.00	54.08
2022	-2.95	3.11	-0.58	-6.92	-7.93	-7.76	-0.50	7.85	-14.74	-15.17	-2.74	5.31	-37.49
2023	8.48	-10.48	4.51	0.57	2.06	5.08	9.76	-0.73	-4.70	-11.94	10.27	3.03	13.83
2024	2.78	7.29	3.94										14.62

ESG Journey



DRAGON CAPITAL 🌠

Factsheet – March 2024



Disclaimer

This is an advertising document. This document has been prepared and is distributed by Dragon Capital Management (HK) Limited for the information of existing investors, and other eligible recipients. This update has been provided to you following your express request to be included in such distributions, and your confirmation of eligibility. If you wish to unsubscribe from future updates at any time, please email unsubscribe@dragoncapital.com.

This document does not constitute or form part of, and should not be construed as, an offer to sell or issue, or the solicitation of an offer to purchase, subscribe to or acquire, securities of any entity, or any vehicle to be incorporated in connection with any possible transaction, or an inducement to enter into investment activity in any country, or in any other jurisdiction in which such offer, solicitation, inducement or sale would be unlawful prior to registration, exemption from registration or qualification under the securities laws of such jurisdiction. No part of the document, nor the fact of its distribution, should form the basis of, or be relied on in connection with, any contract or commitment or investment decision whatsoever.

No disclosure, reference or other information included in this document shall be considered as offering or solicitation of any product or service. Nothing in this document shall be construed as investment advice or a recommendation to acquire or invest in any securities or other instrument or financial product. Any investment performance and market information provided in this presentation, including information about any particular companies, are provided for illustrative purposes only and are not investment recommendations.

No person is promulgating or providing any financial or other advice to any person, and is not making and does not intend to make an offer or solicitation in relation to any product, whether referred to in this document or otherwise. Any person requiring investment advice should consult a suitably qualified professional adviser prior to taking any investment decision.

The information contained in this document is subject to updating, and the accuracy, certainty or completeness of such information is not guaranteed. No representation or warranty, express or implied, is made, and no liability whatsoever is accepted by any other person, in relation thereto.

This document must not be distributed or otherwise made available to third parties without the consent of Dragon Capital, and then only to such recipients who have confirmed that distribution of such information is in compliance with all securities laws and regulations which apply to them.

For Swiss Investors only: The representative for Vietnam Equity (UCITS) Fund ("VEF") in Switzerland is Waystone Fund Services (Switzerland) SA, Av. Villamont 17, 1005 Lausanne, Switzerland, and the paying agent is Helvetische Bank AG, Seefeldstrasse 215, CH-8008 Zurich, Switzerland. The VEF prospectus, the key information documents (PRIIP-KIDs), the articles of incorporation as well as the annual and semi-annual reports may be obtained free of charge from the representative in Switzerland.

For Belgian investors: This document is intended only for professional investors (A) that are "qualified investors" in the meaning of Article 2, (e) of the EU Regulation 2017/1129 on the prospectus to be published when securities are offered to the public or admitted to trading on a regulated market, as amended from time to time or any successive legislation that may enter into force (each, a "Qualified Investor"), and (B) any such Qualified Investor shall act in its own name and for its own account and shall not act as intermediary, or otherwise sell or transfer, to any other investor, unless any such other investor would also qualify as a Qualified Investor.

For German and Greek investors: UCITS HAVE NO GUARANTEED RETURN AND PAST PERFORMANCE DOES NOT GUARANTEE FUTURE PERFORMANCE.

Investment Manager

DRAGON CAPITAL MANAGEMENT (HK) LIMITED c/o 1501 Me Linh Point, 2 Ngo Duc Ke District 1, Ho Chi Minh City Vietnam

T +84 28 3823 9355 F +84 28 3823 9366 info@dragoncapital.com www.dragoncapital.com



Refinitiv Lipper Fund Awards Hong Kong 2023 - Best Fund Group - Overall⁵⁾ FOR HONG KONG INVESTORS ONLY

AsianInvestor Asset Management Awards 2022 - Fund House of the Year Awards -Hong Kong⁴)

Unit Trust Range

JPMorgan Vietnam Opportunities Fund

- The Fund invests primarily (at least 70%) in equity securities of companies either (i) domiciled or listed on a stock exchange in Vietnam, or (ii) with actual or prospective operations, assets or investments, direct or indirect, in Vietnam in an aggregate amount of not less than either US\$50m or 10% of the gross assets of the investing company.
- The Fund is therefore exposed to risks related to equity, emerging markets, Vietnam market, concentration, smaller companies, currency, liquidity, high volatility of the equity markets in Vietnam and derivatives.

Benchmark¹⁾

- Investors may be subject to substantial losses.
- Investors should not solely rely on this document to make any investment decision.

Fund overview

Investment objective

To provide investors with long-term capital growth by investing primarily (i.e. at least 70% of its total net asset value) in equity securities of companies either (i) domiciled or listed on a stock exchange in Vietnam, or (ii) with actual or prospective operations, assets or investments, direct or indirect, in Vietnam in an aggregate amount of not less than either US\$50 million or 10 per cent. of the gross assets of the investing company (albeit such operations, assets or investments may at the time of investment be immaterial to the financial results of such company).

Expertise

Fund Manager Chang Qi Ong, Chate Benchavitvilai, Desmond Loh

Fund Information ((acc) - USD)

	002)
Fund base currency USD	Denominated currency and NAV per unit
Total fund size (m)	(acc) - USD : USD 21.58
USD 247.8	12 month NAV
SEDOL	High : USD 21.84 (06/09/23)
B42GN60	Low : USD 17.01 (31/10/23)
ISIN code	
HK0000055811	
Bloomberg code JFVNOPP HK	
Current charge Initial : 5.0% of NAV	
Redemption : 0% Management fee : 1.5% p.a.	
Management lee . 1.5% p.a.	

Ratings Category

Vietnam Equity

Risk

1 2 3 4 5



-54

237

44 1

-44 8

14 2

J.P.Morgan

83

1)Prior to 01.01.20, MSCI Vietnam IMI 10% Capped (Total Return Net). Prior to 01.04.19, no benchmark was used for this fund. 2)With the exception of the "Average annual return" figure, all data are calculated from the month end after inception. 3)Investments in, or exposure to, any single entity (other than Government and other public securities) cannot exceed 10% of the Fund's total net asset value. 4)Issued by AsianInvestor, 2022 award, reflecting performance as at the previous calendar year end. 5)Issued by Refinitiv Lipper, 2023 award reflecting performance as of 31.12.2022. Refinitiv Lipper Fund Awards, 2023 Refinitiv Lipper fund Awards, 2023 Refinitiv Lipper (State State). All rights reserved. Used by permission and the previous month. Source: J.P. Morgan Asset Management/ RIMES (NAV to NAV in denominated currency with income reinvested). Risk ratings (if any) are based on J.P. Morgan Asset Management's assessment of relative risk by asset class and horizorial volatility of the fund where applicable. The risk ratings are reviewed annually or as appropriate and for reference only. Any overweight in any investment holding exceeding the limit set out in the Investment Restrictions was due to market movements and will be rectified shortly. It should be noted that due to the difference of the fund domiciles the valuation points used by Unit Trust range and SICAV range of fair valuation (where applied) may vary. For the the respirate and for respressive of grant dominated currence is not indicide to the difference of the respective offering document(s).

Investment involves risk. Past performance is not indicative of future performance. Please refer to the offering document(s) for details, including the risk factors. This document has not been reviewed by the SFC. Issued by JPMorgan Funds (Asia) Limited. For more information, please contact your bank, financial adviser or visit am jpmorgan.com/hk today.

Portfolio Analysis ((acc) - USD)

	3 years	5 years	Since Launch ²⁾
Correlation	0.99	0.99	-
Annualized Alpha %	2.29	1.86	-
Beta	0.92	0.98	-
Annualised volatility %	24.29	26.38	24.21
Sharpe ratio	-	0.10	0.13
Annualised tracking error %	4.12	3.73	-
Average annual return %	-0.23	4.70	4.53

Holdings³⁾ (as at end February 2024)

U (
TOP 10	Market	Sector	%
Hoa Phat Group	Vietnam	Materials	10.0
Vietcombank	Vietnam	Financials	8.4
Vietnam Dairy Products	Vietnam	Consumer Staples	6.3
Masan Group	Vietnam	Consumer Staples	5.8
SSI Sec Corp	Vietnam	Financials	5.7
Vinhomes	Vietnam	Real Estate	4.6
Vingroup	Vietnam	Real Estate	4.0
Duc Giang Chemicals Group	Vietnam	Materials	3.4
BIDV	Vietnam	Financials	3.3
Khang Dien House Trading	Vietnam	Real Estate	3.1

Portfolio Breakdown

Sector





1)Pror to 01.01.20, MSCI Vietnam IMI 10% Capped (Total Return Net). Prior to 01.04.19, no benchmark was used for this fund. 2)With the exception of the "Average annual return" figure, all data are calculated from the month end after inception. 3)Investments in, or exposure to, any single entity (other than Government and other public securities) cannot exceed 10% of the Fund's total net asset value. 4)Issued by AsianInvestor, 2022 award, reflecting performance as at the previous calendar year end. 5)Issued by Refinitiv Lipper, 2023 award reflecting performance as of 11.2.002. Refinitiv Lipper Fund Awards, 2023 Refinitiv. All rights reserved. Used by permission and protected by the Copyright Laws of the United States. The printing, copying, redistribution, or retransmission of this content without express written permission is prohibited. Unless stated otherwise, all information as at the last valuation date of the previous month. Source: J.P. Morgan Asset Management/ RIMES (NAV to NAV in denominated currency with income reinvested). Risk ratings (if any) are based on J.P. Morgan Asset Management's assessment of relative risk by asset class and historical volatility of the fund where applicable. The risk ratings are reviewed annually or as appropriate and for reference only. Any overweight in any investment holding exceeding the limit set out in the Investment Restrictions was due to market movements and will be rectified shortly. It should be noted that due to the difference of the fund domiciles the valuation points used by Unit Trust range and SICAV range of funds for fair valuation (where applicad) may vary. For details please refer to the respective offering document(s).

uccurrent (s). Investment involves risk. Past performance is not indicative of future performance. Please refer to the offering document(s) for details, including the risk factors. This document has not been reviewed by the SFC. Issued by JPMorgan Funds (Asia) Limited. For more information, please contact your bank, financial adviser or visit am jpmorgan.com/hk today.

J.P.Morgan

Lumen Vietnam Fund -USD-I-

ISIN LI0408681091

Current data (at 28.03.2024)

Current NAV	USD 152.22
Fund volume	USD 360'861'052.57
Fund volume of unit class	USD 125'689'089.36

Category

Investment category	Shares
Investment universe	Vietnam
Focus	ESG
SFDR Classification	Article 8
UCITS target fund	yes

Asset manager

AQUIS Capital AG CH-8002 Zürich ir@aquis-capital.com www.aquis-capital.com

+41 44 521 69 02 ir@aquis-capital.com

Management company

IFM Independent Fund Management AG FL-9494 Schaan www.ifm.li

Depositary

Neue Bank AG FL-9490 Vaduz www.neuebankag.li

Auditors

Ernst & Young AG CH-3008 Bern www.ey.com

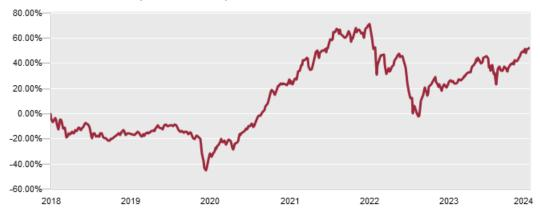
Supervisory authority

FMA Finanzmarktaufsicht Liechtenstein FL-9490 Vaduz www.fma-li.li

see webpage (https://www.ifm.li/Glossary)

see legal advisory page 3

Performance in % (at 28.03.2024 in USD)



Historic performance in % (at 28.03.2024)

By the end	of	Fund
2024	MTD	2.33%
	YTD	9.45%
2023		20.38%
2022		-28.68%
2021		50.33%
2020		26.53%
2019		5.95%
2018		-19.62%
Since incep	otion	52.22%
Since incep	otion (annualized)	7.33%
Inception: 2	20.04.2018	

Historic performance, rolling in % (at 28.03.2024)

	YTD	1 Year cumulative	3 years p.a.	5 years p.a.	Since inception p.a.
Fund	9.45%	24.29%	7.98%	12.71%	7.33%

Statistical key figures

	3 Years	Inc.		3 Years	Inc.
Annualised Volatility	22.47%	21.90%	% Positive	57.68%	56.97%
Highest NAV	172.27	172.27	Worst Period	-6.15%	-7.93%
Lowest NAV	89.82	54.63	Best Period	5.60%	6.81%
Median	138.30	115.68	Maximum Drawdown	-47.86%	-47.86%
Mean	138.72	113.15	Number of observations	716	1'413

Fundportrait

Fund name	Lumen Vietnam Fund - USD-I-
Unit class	-USD-I-
Accounting currency of the (sub-) fund	USD
Reference currency of the unit class	USD
Legal form	unit trust
Fund type	UCITS
Close of accounting year	31.12
Launch date	20.04.2018
Initial issue price	USD 100.00
Use of proceeds	reinvested

Fund charges

Issue premium	0%
Redemption charge	0%
Redemption charge credited to the fund's assets	0%
Management fee	max. 1.5%
Performance fee	none
OGC/ TER 1	2.01%
OGC/TER at	30.06.2023
SRI according to KID 20.12.2023	1234567

Key figures

ISIN	LI0408681091
Security number	40868109
Bloomberg	LUMENUS LE
WKN	A2JH90

Publication / Internet

www.ifm.li www.lafv.li www.fundinfo.com

Investment policy

The investment objective of Lumen Vietnam Fund is primarily to achieve long-term aboveaverage capital gains by promoting certain ESG (i.e. environmental, social and corporate governance) characteristics and integrating sustainability risks into the investment process. This UCITS is a product pursuant to Art. 8 SFDR. The Lumen Vietnam Fund permanently invests at least 51% of its assets directly in equities and securities (stocks, etc.) issued by companies that are domiciled or carry out the major part of business activities in Vietnam, or holding companies that predominantly own participating interests in companies domiciled in Vietnam, which are each classified as sustainable on the basis of ecological, social and ethical criteria and thus take account of the principle of "sustainability and that are traded on a stock exchange. Companies that contribute to sustainable economic growth are characterized by good corporate governance, a sustainable product portfolio, and efficient handling of resources.

Top-10 positions (at 28.03.2024)

Company	Sector	Weightings
FPT Corp	Communications	7.05 %
Vietnam Dairy Product Corp.	Consumer (non-cyclical)	5.00%
Masan Group	Consumer (non-cyclical)	4.85%
Mobile World	Consumer (cyclical)	4.54%
Saigon Thuong Tin CJSBank	Financial services	4.17%
VietNam JSC Bank for Ind & Trd	Financial services	4.07 %
Vietnam National Petroleum Group	Energy	4.03%
Vincom Retail	Real Estate	3.83%
KinhBac City	Real Estate	3.63%
Baoviet Holdings	Financial services	3.58%
Total		44.75%

Sectors (at 28.03.2024)

23.	.59 %
18.2	.27 %
13.	.16 %
12.1	.79 %
7.5	.97 %
7.0	.05 %
5.9	.97 %
4.6	.89 %
3.	.56 %
2.2	.75 %
	18. 13. 12. 7. 7. 5. 4. 4.

Investment categories (at 28.03.2024)

Investment category	Weightings
Equity	81.73%
Cash balances	18.27%
Total	100.00%

Procedural information

Valuation interval	daily
Valuation day	Daily, Monday to Friday
Acceptance deadline for subscriptions	Day prior to valuation day by no later than 4.00pm (CET)
Acceptance deadline for redemptions	Day prior to valuation day by no later than 4.00pm (CET)
Minimum investment	USD 1 Mio.
Value date	T+3

Switzerland representative

LLB Swiss Investment AG Claridenstrasse 20 CH-8002 Zürich T +41 58 523 96 70 www.llbswiss.ch

Switzerland paying agent

Helvetische Bank AG Seefeldstrasse 215 CH-8008 Zürich T +41 44 204 56 00 info@nhb.ch www.helvetischebank.ch

Facility agent Germany

IFM Independent Fund Management AG Landstrasse 30 FL-9494 Schaan T +4232350450 info@ifm.li www.ifm.li

Contact and information agent

Austria

Erste Bank der österreichischen Sparkassen AG Am Belvedere 1 AT-1100 Wien T +43 5 01 00 20 11 1 foreignfunds0540@erstebank.at www.sparkasse.at

Distribution

Distribution to private investors	LI, DE, AT, CH, BE, NL
Distribution to professional investors	LI, DE, AT, CH, SG, BE, NL
Sales restrictions	USA

Historic performance, per calendar year in % (at 28.03.2024)

Year	Jan	Feb	Mar	Apr	May	Jun	Jul	Aug	Sep	Oct	Nov	Dec	YTD
2024	1.88	4.98	2.33										9.45
2023	11.46	-8.39	5.70	-0.03	2.39	3.88	7.71	0.64	-4.06	-11.05	9.16	3.90	20.38
2022	-0.21	1.74	2.95	-9.96	-4.18	-7.82	2.69	4.97	-14.16	-15.22	5.75	3.42	-28.68
2021	2.86	9.57	0.46	2.07	7.49	6.90	-0.96	4.75	2.30	8.13	-0.50	-0.86	50.33
2020	-5.46	-2.35	-30.51	24.73	10.74	-0.69	-4.46	16.01	5.35	1.68	10.58	9.52	26.53
2019	0.25	3.10	0.76	0.92	-1.69	1.38	2.14	3.16	2.21	-0.81	-4.46	-0.91	5.95
2018				-5.31	-8.02	-1.00	-1.10	3.48	4.93	-10.11	-2.22	-1.24	-19.62

Inception: 20.04.2018

Other share classes

Lumen Vietnam Fund -CHF-R-	reinvested	LUMENCH	LI0334507477
Lumen Vietnam Fund -CHF-I-	reinvested	LUMCHFI	LI0408681117
Lumen Vietnam Fund -CHF-I2-	reinvested	LUMENCI	LI0408681125
Lumen Vietnam Fund -EUR-R-	reinvested	LUMENEU	LI0334507485
Lumen Vietnam Fund -EUR-I-	reinvested	LUMEURI	LI0500707893
Lumen Vietnam Fund -EUR-I2-	reinvested	LUMENEI	LI0500707901
Lumen Vietnam Fund -USD-R-	reinvested	LUMENVN	LI0148578169
Lumen Vietnam Fund -USD-12-	reinvested	LUMENUI	LI0408681109

Legal disclaimer:

This marketing material was compiled by IFM Independent Fund Management AG with utmost care, to the best of its ability, and according to the principles of good faith. The product mentioned in this marketing material is domiciled in Liechtenstein and this marketing material is issued by IFM Independent Fund Management AG, Landstrasse 30, 9494 Schaan, Liechtenstein.

None of the published data constitutes investment counsel or a recommendation of any kind. It is merely a summary of key characteristics of the fund and therefore should not be construed as being an invitation or an offer to purchase units.

This marketing material should be read in conjunction with the constitutive documents, and the basic customer information document (PRIIP-KID). The purchase of units of the fund is governed by the constitutive documents, and the KID as well as the latest annual report and, if already published, the subsequent semi-annual report.

Only the information contained in the above-mentioned documents is valid. The above-mentioned documents are available free of charge on a durable data medium from the management company, the depositary, the paying agents and at all representatives and distributors at home and abroad as well as on the website of the LAFV Liechtenstein Investment Fund Association at www.lafv.li. If so requested by the investor, the above documents can also be provided on paper free of charge. Further information about the fund is available online at www.ifm.li and from IFM Independent Fund Management AG, Landstrasse 30, FL-9494 Schaan, during business hours.

The historic performance of a unit is no guarantee of similar current and future performance. The value of a unit may rise or fall at any time. No guarantee can be given that the envisaged investment objective of the fund can be attained.

The value trend shown in this marketing material does not take into account the commissions and fees that are payable at issue and redemption. Individual costs such as charges, commissions, and other remuneration are not taken into consideration and would have a negative effect on the value trend if considered. No liability can be assumed for errors and omissions contained in this fact sheet.

Potential investors should inform themselves about possible fiscal consequences, legal prerequisites and possible foreign exchange restrictions or control mechanisms that apply in their country of citizenship, residence, or current domicile and that might be relevant as regards buying, holding, exchanging, redeeming, or selling units. Further fiscal implications are described in the constitutive documents.

The fund units may be offered for sale or sold only in jurisdictions where such offers or sales are permissible. In particular, in the United States of America (USA), the units were not registered pursuant to the United States Securities Act of 1933 and can therefore be neither offered nor sold in the USA and neither offered nor sold to US citizens.

This document and the information it contains may not be distributed in the USA. The distribution and publication of this document as well as the offer or a sale of units may be subject to restrictions in other jurisdictions as well.

This marketing material is provided only for information purposes and for the exclusive use of the recipient. Without the written consent of IFM Independent Fund Management AG, this marketing material may not be fully or partially copied, nor duplicated, nor distributed. The published information constitutes neither an invitation nor an offer nor a recommendation to purchase units of the fund.