

Krungsri Asset Management Co., Ltd.

As of 30 April 2025

Krungsri Enhanced Active Fixed Income Fund

KFENFIX

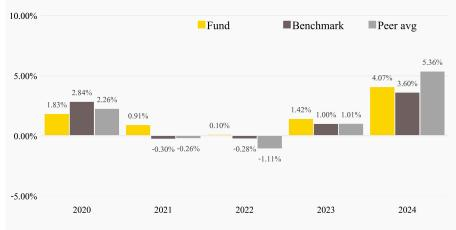
Fund Type

- Fixed Income Fund/ Cross Investing Fund
- · Fund investing onshore and offshore with foreign investment related risks
- AIMC Category : Long Term General Bond

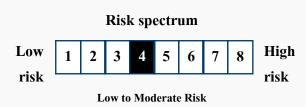
Investment Policy and Management Style

- Invest both onshore and offshore in debt instruments and/or deposits or deposits equivalent issued, certified, avalized, or repayment guaranteed by the government, a state enterprise, a financial institution, and/or private entity.
- The fund may invest in non-investment grade or unrated securities in aggregate of no more than 20% of NAV.
- The Fund may invest no more than 100% of its NAV in units of mutual funds under management of the Company.
- The fund may invest in a forward contract to enhance efficiency portfolio management and hedge against risk from investment.
- The fund aims to seek better returns than the benchmark (Active Management)
- The exchange rate risk is hedged at least 90% of the foreign investment value.

Calendar year performance



* For the year when the fund incepted, the calendar year performance is the cumulative return from an inception date to year end.



Investing in government bonds, private sector debentures, with non-investment grade/unrated securities of not exceeding 20% of NAV

Fund Information

Fund launch date	27 November 2019
Dividend policy	None
Fund duration	Indefinite

Fund Manager

Mr.Theerapab Chirasakyakul (30 December 2021)

Ms.Porntipa Nungnamjai (1 October 2021)

Benchmark

1. Net Total Return of ThaiBMA Government Bond Index with a tenor of 10 years or less: 70.00%

2. Net Total Return of 1-3 year ThaiBMA Corporate Bond Index (MTM) with A- and above issuer rating: 30.00% Benchmarking objective: The Management Company uses such index as a benchmark for fund performance comparison.

Disclaimer

• Investment in mutual fund is not a deposit.

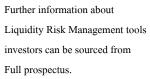
• Past performance is not guarantee of future results.

Krungsri Asset Management Co., Ltd. is cerified by CAC.

Morningstar Rating

Full Prospectus

(As of 31 Mar 2025)





www.krungsriasset.com

KFENFIX

Fund performance (%)

	YTD	3M	6M	1Y *
Fund return	2.10	2.02	2.98	5.71
Benchmark	2.06	1.97	2.77	5.07
Peer Group	3.21	3.18	4.56	6.68
Standard Deviation of Fund	1.39	1.50	1.23	1.08
Standard Deviation of Benchmark	0.82	0.87	0.73	0.67
	3Y *	5Y *	10Y *	Since Inception
Fund return	3.16	1.84	N/A	2.04
Benchmark	2.94	1.50	N/A	1.76
Peer Group	2.98	1.84	N/A	N/A
Standard Deviation of Fund	1.34	1.32	N/A	1.59
Standard Deviation of Benchmark	1.08	1.03	N/A	1.30

* All periods longer than one year are annualized.

Peer Group fund category : Long Term General Bond

0		•	
NIII.	heei	rın	tion
Su.	USU	ιıp	uon

Subscription	Redemption
Period: Every bank working day	Period: Every bank working day
Opening hours: 08:30 - 15:30	Opening hours: 08:30 - 15:30
Minimum initial subscription: 500 Baht	Minimum redemption: 500 Baht or 50 units
Minimum subsequent subscription: 500 Baht	Minimum holding balance: 50 units
	Payment Period: Not exceed 5 working days
	after the execution day but in general practice,
	the payment date will be 2 working days after
	the execution day (T+2)

Fees Charged to the Fund (% p.a. of NAV)		
Fees	Not over	Actual
Management	1.6050	0.3210
Total	2.9425	0.4206

Fees Charged to Unitholders (% of trading value)

Fees	Not over	Actual
Subscription	1.00	Waived
Redemption	1.00	Waived
Switch - In	1.00	Waived
Switch - Out	1.00	Waived
Transfer	10 Baht per 1,000 units	10 Baht per 1,000 units

Remark

- All above mentioned fees are inclusive of Value Added Tax or Specific Business Tax or other taxes.

- In case of investment in units of a mutual fund under the management of the company (Cross-investment fund), the Management Company shall not double charge a management fee, front-end and back-end fee.

- The management company, at its discretion, may adjust the actual fee charged in accordance with the strategy or operating expenses.

- The Management Company reserves the right to waive the transfer fee at its discretion.

Statistical Information

Maximum Drawdown	-3.37 %
Recovering Period	8 Months 5 Days
FX Hedging	N/A
Portfolio Turnover Ratio	1.87
Portfolio Duration	4 Years 8 Months 3 Days
Yield to Maturity	1.90

* Yield to Maturity (YTM) includes all occurred yield without FX hedging adjustment. So this may cause the actual return increase or decrease from YTM in Thai Baht denominated.

Portfolio Breakdown (% NAV)

Supra-national organization	
Fixed Income Instruments Issued by 23.95 Corporates	
Fixed Income Instruments issued by Bank 15.73 of Thailand	
Deposits and Fixed Income Instruments 8.96 issued by Financial Institutions	
Other Assets 8.15	
Other Liabilities -13.73	

Country Allocation (% NAV)

Cambodia	0.59

Issuer Allocation (% NAV)

Government	56.94
Sovermient	50.71
Bank of Thailand	15.73
United Overseas Bank (Thai) Plc.	6.10
The Siam Cement Plc.	2.35
Government Housing Bank	2.26

Credit Rating Breakdown

	Domestic	National	International
AAA	85.42		
AA	3.38		
А	15.73		
BBB	1.05		

Top Five Holdings (% of NAV)

Holding	% NAV
Debt Management Government Bond FY. B.E. 2567 NO.36	9.92
Debt Management Government Bond FY. B.E. 2567 NO.23	8.94
Debt Management Government Bond FY. B.E. 2567 No. 16	7.48
Bank of Thailand Bond 9/FRB364/2024	6.87
TLOAN65/5/14.75Y	6.11

- Investors can purchase unit linked insurance from this fund through the specified insurer. Purchase of unit-linked fund may be subject to certain restrictions and practice. Investors should study the policy details of the unit linked fund prior to making an investment decision.

Definitions

Maximum Drawdown: The maximum percentage of loss of a fund over the past 5 years (or since inception if the fund has been established for less than 5 years). It is measured from the highest value of the fund's NAV per unit to the lowest value during the period that the NAV per unit is depreciating. The Maximum drawdown is used to assess the risk of possible loss that could occur from investing in a fund.

Recovering Period: A duration of time that let the investors know how long it will take for a fund to recover from a peak of loss to the original level of investment.

FX Hedging: Percentage of foreign currency denominated assets in the investment portfolio that are hedged against foreign exchange risk.

Portfolio Turnover Ratio: The trading frequency of assets in the investment portfolio during a certain period of time. It is calculated by taking either the total amount of new securities purchased or the number of securities sold (whichever is less) over a period of one year, divided by the average net asset value (NAV) of the fund over the corresponding period. A fund with high portfolio turnover indicates that the securities in the portfolio are frequently traded by the fund manager and hence high securities dealing cost. Therefore, investors must take into consideration the performance of the fund in order to determine the cost worthiness of such securities trading transactions.

Sharpe Ratio: A ratio between the excess return of a fund and the risk of investment. The Sharpe ratio reveals the average investment return, minus the risk-free rate of return, divided by the standard deviation of returns for the fund. The Sharpe ratio reflects the extra return that should be received by the fund to compensate the amount of risk taken in investment. The fund with a higher Sharpe ratio is considered superior to other funds in terms of management efficiency since it provides higher excess return under the same risk level.

Alpha: The excess return of a fund relative to the return of a benchmark index. A fund with high alpha indicates that it is able to beat the performance of its corresponding benchmark which is a result of the capabilities of the fund manager in selecting appropriate securities for investment or making investment in a timely manner.

Beta: A measure of the degree and direction of volatility of the rate of return of assets in the investment portfolio of the fund compared to the changes in the overall market. A beta of less than 1.0 implies that the rate of return of the fund's assets is less volatile than that of the securities in the broader market whereas a beta of greater than 1.0 implies that the rate of return of the fund's assets is more volatile than that of the broader market.

Tracking Error: An indication of how efficient the actual performance of the fund can replicate its corresponding benchmark. A low tracking error implies that the fund has the efficiency to generate a return on investment close to the benchmark return whereas the higher tracking error, the more divergence of the fund from its benchmark.

Yield to Maturity (YTM): The rate of return earned from a debt instrument that is held by the investor until its maturity date. It is calculated from the total coupon payments to be received throughout the maturity of the instrument plus the principal repayments, converted into present discounted value. The YTM is used to measure the rate of return of a fixed income fund by weighting the average yield of each debt instrument in the portfolio. Since YTM is expressed as an annual percentage, it can be used for performance comparison between different fixed income funds with a held-to-maturity investment policy which have similar investment characteristics.

Krungsri Asset Management Company Limited

1st-2nd Zone A, 12th, 18th Zone B Floor Ploenchit Tower 898 Ploenchit Road, Lumpini, Pathumwan, Bangkok 10330 Tel. 0 2657 5757 Fax. 02 657 5777 Website: www.krungsriasset.com